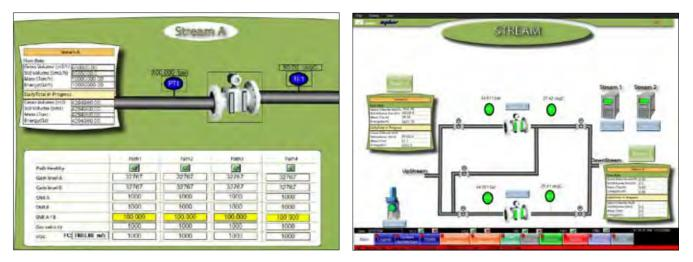


Custody Metering for Electricity Generation

The Dubai Electricity and Water Authority has commissioned a new gas powered electricity generation plant in Aweer where the turbines are powered by natural gas that is extracted offshore. A key part of the control of the plant is Custody Metering - where the mass of the gas and its calorific value is measured as it is supplied from the gas field. A consortium of Siemens, Mott McDonald, and Process Group subcontracted the metering skid to the integrator in instrumentation & metering skids Emphor Fzo. Emphor Fzo has been looking for several years for the ideal DPM (Diagnostic Performance and Monitoring) software for metering skid projects that could satisfy DEWA (Dubai Electricity Water Authority) specifications. In 2007, after meeting Mr. Daniel Geha, area manager of COPA-DATA Middle-East, they were convinced that zenon® technology from COPA-DATA would be the perfect solution. KD engineering has been responsible of implementing the integration project with the support of COPA-DATA Middle-East that has assured total success in the project.



Status of flow metering

KD Engineering is an automation integration company that prowith government finance and policy' and custody means 'safevides specialised highly integrated solutions for custody transkeeping or guardianship'. Neither term defines a level of meterfer measurement applications for the oil & gas industry. Custody ing accuracy in itself, although both are taken to mean the 'best Metering is an essential tool for the profitable operation of offaccuracy' in normal oil field practice. shore platforms. Metering systems are in constant evolution to meet the exacting standards for accuracy, reliability and safety **THE PROBLEM** required for the operation of these increasingly sophisticated Metering of gas flow alone does not reveal the actual value of and automated platforms and, given their extreme space conthe gas being supplied. Flow and density will vary according to straints, the need is for compact, light equipment. temperature, whereas Custody Metering is centred upon mass

WHY METERING MATTERS...

Simply, it is an important cost saving. If a typical offshore oil production facility produces 150,000 bpd (barrels per day) and incurs a random \$5 barrel extraction cost, an under-reading error of 0.5 % in flow can lose you \$1.3m in a year assuming an oil price of \$35 a barrel. As a custody metering station only costs around \$1m, it will have paid for itself in a little over nine months. At \$50 a barrel—the cost at the time of writing—that

Most authorities insist upon 'stand alone' flow computers for each metering stream. This allows individual units to continue loss, or potential saving, amounts to \$2.25m per year. operating even if a neighbour is damaged. A supervisory com-However, the primary reason for offshore metering is security, puter can 'manage' the disparate stream, as well as prover flow computers, alongside additional tasks such as flow scheduling as you can only be sure of the output of a facility if you meter it at source. It is possible to offload crude by shuttle tanker to and automatic flow sampler control. These are now most often a shore terminal for custody metering. However, in practice this 'dual redundant' arrangements rather than the earlier and arguopens the way to disagreements with production partners and ably much more complex 'hot standby' systems. the tax authorities over issues such as 'bill of lading'. Many now prefer a single station supervisory function since

FISCAL, CUSTODY AND ALLOCATION

In the metering business the terms 'fiscal' and 'custody' are A flow computer is an electronic computational device which essentially interchangeable, although fiscal means 'concerned implements the required algorithms to convert the raw data

Single train architecture with Z configuration

as opposed to volume. Additionally, the calorific value of the gas will vary according to the chemical variation of the gas as it extracted. This requires a solution that is called 'Diagnostic & Performance of gas quality and Metering' (DPM) - used in the application for the Dubai Electricity & Water Authority.

TOWARDS A SOLUTION

the primary metering data is retained in the separate flow computers.

received from flow meters, to which it is connected, into volumes at base conditions. A flow computer also audits changes possible by zenon's automatic multithreading, 'mathematical that have been made to any of the parameters required to turn driver' and the straton softPLC that provided real-time capathe raw flow meter data into volumetric information. It records bilities and C++ encapsulating container for the thermodynamic events and alarms related to the flow meter (for example, loss of real-time calculation. flow, loss of required electrical signals from measurement transducers, or transition of these electrical signals near their upper **ZENON IN METERING SYSTEMS;** or lower range). It will keep a running tally of the volume for each flow meter it monitors and perform a 'gauge off' of this volume on an hourly, daily or monthly basis. The flow data is made available externally through an electronic interface so that other computers can download the information for the purposes it requires 1024 tags; and for a four stream system where GC of supervision, accounting or auditing.

A gas chromatograph is a laboratory device that is used to analyse gas or light liquid streams to determine their composition by component. Gas stream compositions are typically reported in 'mole'4 or volume percent. Liquid stream compositions are typically reported in liquid volume percent.

THE SOLUTION

zenon offers both functionality and value for such applications, key issues being one-click redundancy, open networking and a vast library of drivers to connect to various instruments and devices that comprise a metering system. zenon is a high performance SCADA system, therefore all aspects of visualisation were to be found within the basic package and could be easily configured to provide displays of plant status and detailed re- totals, reports, trending, alarm history & summary, gas quality ports and alarms.

ZENON IN APPLICATION...

The DPM SCADA software supervises a two stream line metering system (duty and standby/master meter system) configured in 'Z pattern' arrangement. The 'two streams' arrangement is called a 'Train configuration'. This comprises; a multi-path Ultra-Sonic Flow Meter (USFM) to measure the flow in each of the two streams. A 'prover' flow-computer that reads flow from the USFM flow-meter and performs the following calculations in each of the two streams; correction to give the flow rate under **FOR....** standard condition (Volume of gas differ according to temperature and pressure), calculation of total flow in term of energy, mass and volume, and it also performs the AGA10* calculation to check performance of the USFM, it also performs the ISO 6976** calculation to check performance of the Gas. Advanced

and very complex thermodynamics calculation has been made

KEY FEATURES...


To take an example; each of the two metering streams has two Flow Meters, two Flow Computers and a Gas Chromatograph requires only a zenon license of 512 tags. For four stream systems composition has to be transferred to another DPM, 2048 Tags. Sometimes only one station has real access to the Gas Chromatograph, and this station then acts as a Modbus slave gateway to several other stations several kilometres away; thanks to straton this allows a zenon station to act as a Modbus slave to the other stations even with the Modbus serial protocol. It is also note-worthy that the duty/standby server redundancy is easily configured in zenon with one mouse click.

A most important feature of DPM software is its capability to interface as a gateway to several DCS interfaces; information such as totalizing flow and alarms must be sent safely to the DCS system; using the zenon process gateway and straton, multi link to several DCS channels is made easy.

zenon fully handles system diagnostics, metering overview, and also a continuous monitoring of meter diagnostics (swirl, asymmetry), ultrasonic foot print and ratio, velocity of sound verification and performance monitoring. zenon also handles Gas Calculations in accordance with international standards such as API/AGA 10/ ISO as well as customer-specific logic. zenon's embedded communication drivers with integrated protocol analyzers are fully utilised.

ZENON DISPLAYS INFORMATION IN A STANDARD OIL & GAS INDUSTRY LAYOUT

- Graphical display with System diagnostics containing device information for each connected device.
- A Graphical display page with an overview of the metering data. It contains relevant information as retrieved from the flow computers.

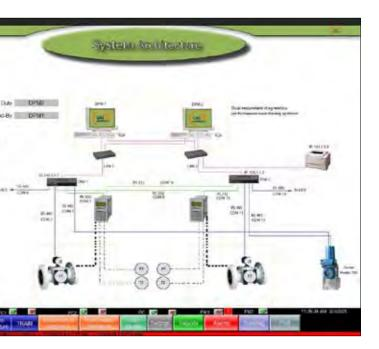


Alexian Alexia Alexiandre Alexiandre

- Record and display Real time and historical trending pages, Alarm History & summary.
- Gas Quality page with actual gas composition from the gas chromatograph.
- Appropriate pages with continuously monitored ultrasonic meter diagnostics, ultrasonic footprint & ratio, velocity of sound verification and performance monitoring.
- Totalization of individual stream data into overall station Alarm management of real-time alarms. Alarms are derived flow and flow rate totals. from primary input signals as well as calculated figures. Alarms are printed on the station alarm printer and stored FUNCTIONALITY AND FEATURES on the hard disk. Alarms messages and 'return to normal' THAT HAS ALSO BEEN DEVELOPED messages, as well as acknowledgements that are to be BY KD ENGINEERING... reported. Alarms are suppressed when a metering line is Checking the validity of the stream flow computers. closed.

- Validation of the meter cross section (Z) of the master > Determination of the 'foot print' based on the ratio of the meters and check meters. VOS (Velocity of Sound) for each path for each ultrasonic meter and the display this footprint graphically.
- Obtaining diagnostic information, including status information and waveform data from the ultrasonic meters, and presentation this diagnostic data on a display page for





System Architecture, showing zenon in dual-redundant mode.

the operators.

- Provision of an HMI and presenting all retrieved and calculated data from the flow computer, ultrasonic meters and internally calculated data. A number of graphic mimic pages of the process contained in menu-structure are presented to the operator.
- Trending in real-time and historical for all major signals in the system, including the VOS for the ultrasonic meters, and other parameters.

• The appropriate gas composition is sent to the appropriate flow computers, after verification of the analysis in accordance with ISO69762 energy calculation on the diagnostics computer.



- > The operator is able manually select either the in-use gas composition or a keypad value in case of GC failure.
- Communication with the OMNI flow computer using the Modbus/Serial protocol to obtain transmitter values. Flow totals, alarms, hourly data, daily data, accumulative totals per stream, and station totals. The DPM acts as Modbus master (RTU) device, whilst the flow computer acts as a Modbus (RTU) slave.
- Communication with each ultrasonic meter to obtain diagnostic and performance data, and to display all related data.
- Communication with the Gas Chromatograph to obtain gas composition data, including H2S. The gas composition data is downloaded, after validation, to the appropriate connected flow computer set. The GC data is derived from the controller is also available for transmission to the central DCS over the serial Link.
- Calculation of the velocity of sound based on the gas composition and the pressure and temperature of each meter run in accordance with the AGA-10 and monitor differences between the calculated value and the VOS per path of each connected ultrasonic meter.

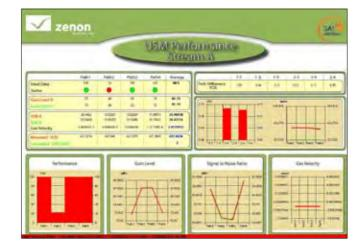
EXPERIENCE IN DEVELOPMENT

Mr Karim Saikali, KD Engineering, "...in zenon we have a very powerful platform to build application solutions that are platform independent with a modern network technology with distributed client-server structure and very sophisticated circular redundancy; and, most of all, more than 250 different driver connections allow connection to all kind of protocol standards in the Oil & Gas industry. Working in close partnership with CO-PA-DATA a specially developed ASCII Modbus was created for this application, which was also needed to be configured with a backup channel.

Mr Saikali also stated, "We provided the best support to our client and were very flexible to their demands, this is the strongest reason why the client switched to us."

BENEFITS

At the core of the application is an accurate and auditable history. There are daily report and monthly reports these are stored between 6 months and 1 year. The reports are used by customer representatives and operators. The detailed reports are used for daily operation (instead of using DCS reports); moreover if disagreement with suppliers occurs they can check the totalizing



flow from the DPM at any time and over any period. This important information is held in the zenon archive database. An important product of the DPM software is the Totalizing flow that is read from the Flow Computer. A representative of the customer came from time to time to compare flow computer values and DPM values - they were identical.

In developing a solution based upon zenon KD Engineering This application for the Dubai Electricity and Water Authority found that it was easy to use – allowing attention to be focussed demonstrates the suitability, capability and adaptability of zeupon the application rather than the intricacies of the SCADA non (and straton) in this area of process control and automation. KD Engineering fully utilised zenon's in-built strengths svstem. and added key application functionality, based upon their ex-**FUTURE** perience, which made their solution both robust and success-This project is large and on-going. KD Engineering has seen that ful. Where special requirements were required the support of zenon has a key role to play in this application area – in future COPA-DATA was readily available to provide new, tested and stages straton, the embedded SCADA-logic of zenon, will be supported functionality. Custody Metering is a critical area in used to provide additional functionality, using the robust tools process control for the Oil & Gas sector - one that is safe with that straton offers. Mr Saikali, "... in the next three projects we zenon.

will use straton, as a matter of fact only one of the stations will communicate with the G.C. and act as a Modbus slave to the others stations using the serial Modbus protocol, so straton is need to configure 3 Modbus serial driver slaves." Utilisation of zenon with straton means that risk is further reduced for all stakeholders in the project.

KD Engineering see an efficient way to the future using gas. zenon & straton-based solutions; whilst not everything was required on this project they have additional functionality for Diagnostic and Performance Metering applications that will be required in future projects such as...

- Inbuilt embedded communication drivers with integrated protocol analyzers.
- Gas calculations in accordance with international standards such as API/AGA 10/ ISO as well as customer specific logic.
- Calculation of the velocity of sound based on the gas com position and the pressure and temperature of each meter run in accordance with AGA-10 and monitor

A multi-path Ultra-Sonic Flow Meter (USFM) measures the flow in each of the two streams.

- differences between the calculated value and the VOS per path of each connected ultrasonic meter
- Validation of the meter cross section (Z) of the master meters and check meters.

SUMMARY

¹AGA 10: method for the calculation of the speed of sound in natural gas and the individual components that make up natural

²ISO 6976: method for the calculation of the superior calorific value and the inferior calorific value, density, relative density and Wobbe index3 of dry natural gas

³The Wobbe Index (WI) is an indicator of the interchangeability of fuel gases such as natural gas, liquefied petroleum gas (LPG), and Town Gas and is frequently defined in the specifications of gas supply and transport utilities.

⁴mole – SI unit of substance amount - the basic SI unit of amount of a substance equal to the amount containing the same number of elementary units as the number of atoms in 12 grams of carbon-12.